

### 3.5X2.8mm SURFACE MOUNT SMD CHIP LED



#### **ATTENTION**

OBSERVE PRECAUTIONS
FOR HANDLING
ELECTROSTATIC
DISCHARGE
SENSITIVE
DEVICES

Part Number: AAAF3529SEEZGQBDS

Hyper Red Green Blue

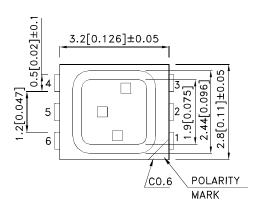
#### **Features**

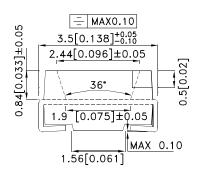
- Outstanding material efficiency.
- Low power consumption.
- Can produce any color in visible spectrum, including white light.
- Suitable for all SMT assembly and solder process.
- Available on tape and reel.
- Package: 2000pcs / reel .
- Moisture sensitivity level : level 3.
- RoHS compliant.

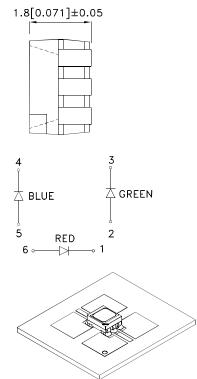
### **Descriptions**

- The Hyper Red source color devices are made with AlGaInP on GaAs substrate Light Emitting Diode.
- The Green source color devices are made with InGaN on Sapphire Light Emitting Diode.
- The Blue source color devices are made with InGaN on Sapphire Light Emitting Diode.
- Electrostatic discharge and power surge could damage the LEDs.
- It is recommended to use a wrist band or antielectrostatic glove when handling the LEDs.
- All devices, equipments and machineries must be electrically grounded.

# **Package Dimensions**







#### Notes:

SPEC NO: DSAM6614

APPROVED: WYNEC

- 1. All dimensions are in millimeters (inches).
- 2. Tolerance is  $\pm 0.2 (0.008")$  unless otherwise noted.
- 3. The specifications, characteristics and technical data described in the datasheet are subject to change without prior notice.

4. The device has a single mounting surface. The device must be mounted according to the specifications.

**CHECKED: Allen Liu** 

**REV NO: V.3B** 

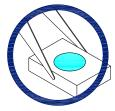
DATE: SEP/16/2014 PAGE: 1 OF 8
DRAWN: L.Q.Xie ERP: 1201008324

### **Handling Precautions**

Compare to epoxy encapsulant that is hard and brittle, silicone is softer and flexible. Although its characteristic significantly Orangeuces thermal stress, it is more susceptible to damage by external mechanical force.

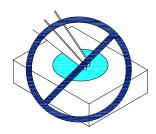
As a result, special handling precautions need to be observed during assembly using silicone encapsulated LED products. Failure to comply might lead to damage and premature failure of the LED.

1. Handle the component along the side surfaces by using forceps or appropriate tools.

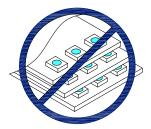


2. Do not directly touch or handle the silicone lens surface. It may damage the internal circuitry.





3. Do not stack together assembled PCBs containing exposed LEDs. Impact may scratch the silicone lens or damage the internal circuitry.



- 4.1. The inner diameter of the SMD pickup nozzle should not exceed the size of the LED to prevent air leaks.
- 4.2. A pliable material is suggested for the nozzle tip to avoid scratching or damaging the LED surface during pickup.
- 4.3. The dimensions of the component must be accurately programmed in the pick-and-place machine to insure precise pickup and avoid damage during production.

5. As silicone encapsulation is permeable to gases, some corrosive substances such as  $H_2S$  might corrode silver plating of leadframe. Special care should be taken if an LED with silicone encapsulation is to be used near such substances.

SPEC NO: DSAM6614 REV NO: V.3B DATE: SEP/16/2014 PAGE: 2 OF 8
APPROVED: WYNEC CHECKED: Allen Liu DRAWN: L.Q.Xie ERP: 1201008324

### **Selection Guide**

Part No.	Dice	Lens Type	lv (mcd) [2] @ 20mA		Viewing Angle [1]
		-	Min.	Тур.	201/2
AAAF3529SEEZGQBDS	Hyper Red (AlGaInP)		80	180	120°
	Green (InGaN)	Water Clear	400	580	
	Blue (InGaN)		80	130	

#### Notes:

- 1. 01/2 is the angle from optical centerline where the luminous intensity is 1/2 of the optical peak value.
  2. Luminous intensity/ luminous Flux: +/-15%.
  3. Luminous intensity value is traceable to the CIE127-2007 compliant national standards.

### Electrical / Optical Characteristics at TA=25°C

Symbol	Parameter	Device	Тур.	Max.	Units	Test Conditions
λpeak	Peak Wavelength	Hyper Red Green Blue	630 515 460		nm	IF=20mA
λD [1]	Dominant Wavelength	Hyper Red 621 gth Green 525 nm Blue 465		nm	IF=20mA	
Δλ1/2	Spectral Line Half-width	Hyper Red Green Blue	20 30 25		nm	IF=20mA
С	Capacitance	Hyper Red Green Blue	25 45 100		pF	VF=0V;f=1MHz
VF [2]	Forward Voltage	Hyper Red Green Blue	2 3.3 3.3	2.5 4.1 4	V	IF=20mA
lR	Reverse Current	Hyper Red Green Blue		10 10 50	uA	VR=5V

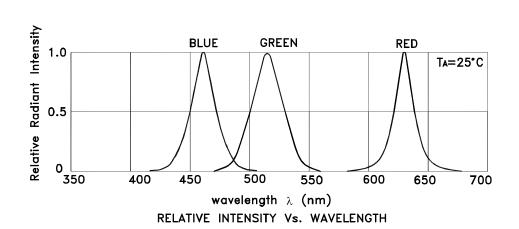
- 1.Wavelength: +/-1nm.
- 2.Forward Voltage: +/-0.1V.
- 3. Wavelength value is traceable to the CIE127-2007 compliant national standards.
- 4.Excess driving current and/or operating temperature higher than recommended conditions may result in severe light degradation or premature failure.

# Absolute Maximum Ratings at TA=25°C

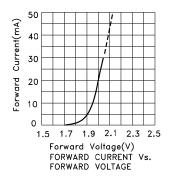
Parameter	Hyper Red	Green	Blue	Units		
Power dissipation	75	102.5	120	mW		
DC Forward Current	30	25	30	mA		
Peak Forward Current [1]	195	150	150	mA		
Reverse Voltage	5 V					
Operating Temperature	-40°C To +85°C					
Storage Temperature	-40°C To +85°C					

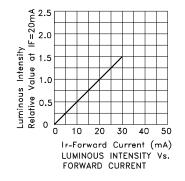
1. 1/10 Duty Cycle, 0.1ms Pulse Width.

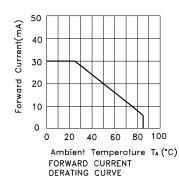
SPEC NO: DSAM6614 **REV NO: V.3B** DATE: SEP/16/2014 PAGE: 3 OF 8 APPROVED: WYNEC **CHECKED: Allen Liu** ERP: 1201008324 DRAWN: L.Q.Xie

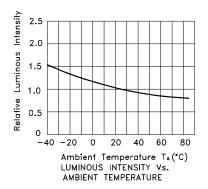


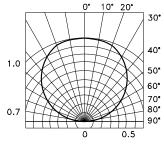
# AAAF3529SEEZGQBDS Hyper Red









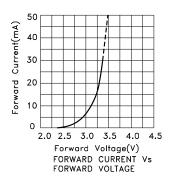


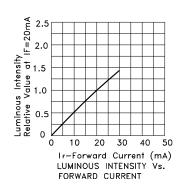
SPATIAL DISTRIBUTION

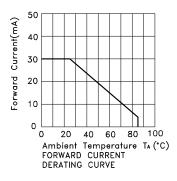
SPEC NO: DSAM6614 REV NO: V.3B DATE: SEP/16/2014 PAGE: 4 OF 8

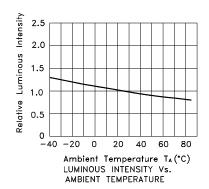
APPROVED: WYNEC CHECKED: Allen Liu DRAWN: L.Q.Xie ERP: 1201008324

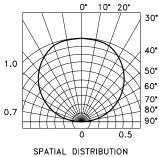
# Green









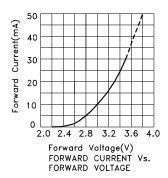


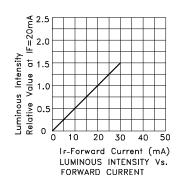
SPEC NO: DSAM6614 REV NO: V.3B

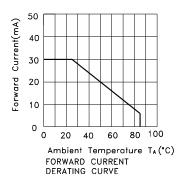
APPROVED: WYNEC CHECKED: Allen Liu

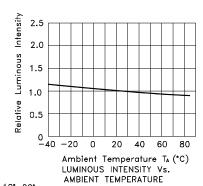
DATE: SEP/16/2014 PAGE: 5 OF 8
DRAWN: L.Q.Xie ERP: 1201008324

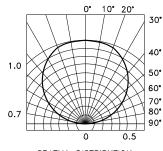
# Blue











SPATIAL DISTRIBUTION

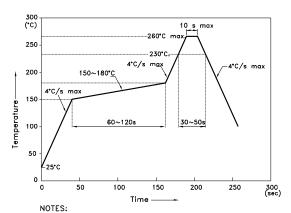
SPEC NO: DSAM6614 REV NO: V.3B DATE: SEP/16/2014 PAGE: 6 OF 8

APPROVED: WYNEC CHECKED: Allen Liu DRAWN: L.Q.Xie ERP: 1201008324

### AAAF3529SEEZGQBDS

Reflow soldering is recommended and the soldering profile is shown below. Other soldering methods are not recommended as they might cause damage to the product.

Reflow Soldering Profile For Lead-free SMT Process.



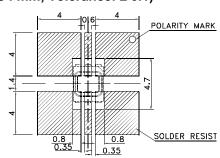
- NOTES:

  1.We recommend the reflow temperature 245°C(+/-5°C). The maximum soldering temperature should be limited to 260°C.

  2.Don't cause stress to the epoxy resin while it is exposed to high temperature.

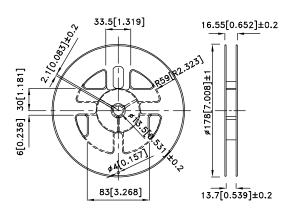
  3.Number of reflow process shall be 2 times or less.

# **Recommended Soldering Pattern** (Units: mm; Tolerance: ± 0.1)

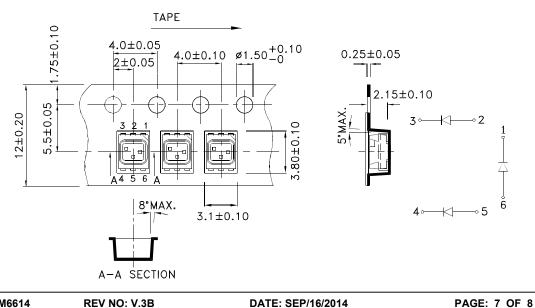


# **Tape Dimensions** (Units : mm)

# **Reel Dimension**



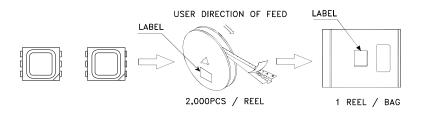
ERP: 1201008324

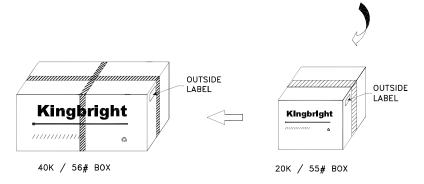


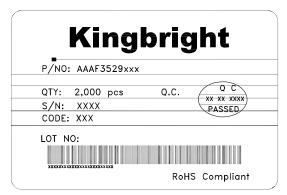
REV NO: V.3B SPEC NO: DSAM6614 DATE: SEP/16/2014 **APPROVED: WYNEC CHECKED: Allen Liu** DRAWN: L.Q.Xie

### **PACKING & LABEL SPECIFICATIONS**

#### AAAF3529SEEZGQBDS







### Terms and conditions for the usage of this document

- 1. The information included in this document reflects representative usage scenarios and is intended for technical reference only.
- 2. The part number, type, and specifications mentioned in this document are subject to future change and improvement without notice. Before production usage customer should refer to the latest datasheet for the updated specifications.
- 3.When using the products referenced in this document, please make sure the product is being operated within the environmental and electrical limits specified in the datasheet. If customer usage exceeds the specified limits, Kingbright will not be responsible for any subsequent issues.
- 4. The information in this document applies to typical usage in consumer electronics applications. If customer's application has special reliability requirements or have life-threatening liabilities, such as automotive or medical usage, please consult with Kingbright representative for further assistance.
- 5. The contents and information of this document may not be reproduced or re-transmitted without permission by Kingbright.
- 6.All design applications should refer to Kingbright application notes available at <a href="http://www.KingbrightUSA.com/ApplicationNotes">http://www.KingbrightUSA.com/ApplicationNotes</a>

SPEC NO: DSAM6614 REV NO: V.3B DATE: SEP/16/2014 PAGE: 8 OF 8

APPROVED: WYNEC CHECKED: Allen Liu DRAWN: L.Q.Xie ERP: 1201008324